# **SIEMENS**



Catalog sheet 7XV5452

# Optical Repeater 820nm/1300nm up to 8.5 km

7XV5452

820nm Multi-Mode-Faser to 1300nm Multi-Mode-Faser

The optical repeater 820 nm/1300 nm converts serial information received with a wavelength of 820 nm on multimode fibre to a wavelength of 1300 nm, and vice versa. This allows to connect devices to multimode FO cables that are commonly used for long-distance data communications and thus to transmit serial information with rates between 9.6 kbauds and 1.5 Mbauds interference-free in full duplex mode over distances of up to 8.5 km.

When used in combination with the 7SD51 line differential relay, it allows cost effective bidirectional transmission of serial differential protection datas via monomode fibre over long distances. The protection relay is directly coupled to the repeater via the 820 nm optical interface.

#### Features:

- Minimum baud rate 9600 bauds Maximum baud rate 1.5 Mbauds
- No setting of baud rate necessary
- Protocol transparency <sup>1)</sup> full duplex operation
- Polarity selectable: Light ON / Light OFF in idle state for 820 nm interface
- Distance spanned on 820 nm side:
   1.5 km with multimode fiber 62.5/125 μm
- Distance spanned on 1300 nm side:
   8.5 km with multimode fiber 62,5/125 μm attenuation loss 2.0 dB/km
- Wide range power supply with selfmonitoring function and alarm relay



**Supply voltage:** DC 24 V to 250 V  $\pm$  20 % and

AC 60 V to 230 V  $\pm$  20 % without switchover

**Current consumption:** approx. 0.1 to 0.2 A

**LEDs**: 2 LEDs

- green: Operating voltage o.k.

- yellow: Receiving data on 1300 nm side

**Connectors:** Power supply: 2-pole Phoenix screw-type terminal

820 nm line: FSMA screw-type connectors

1300 nm line: BFOC ST-connectors for multimode fibre Fault signal output: 2-pole Phoenix screw-type terminal

**Controls:** 1 DIP switch for setting of polarity etc.

**Housing:** Plastic housing, EG90, charcoal grey; 90 x 75 105 mm (W x H x D)

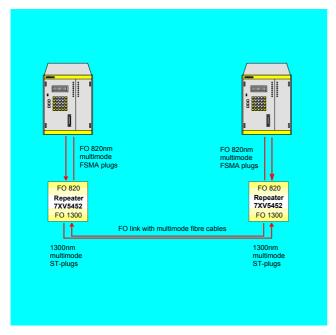
for snap mount on 35 mm DIN EN 50022 rail

12.12.2003

### **Applications**

The optical amplifier / converter can be used for the connection of two line differential relays 7SD511/512 if monomode fibre cables are installed between the relays (see fig. 1). The link takes place directly to the optical interfaces of the relays with FSMA-plugs and multimode fibre cables to the converter. The maximum distance spanned with multimode fibre is 8.5 km, where ST-plugs are used for the connection with the fibre cables. In combination with the binary signal transducer 7XV5653 the maximum transmission distance can be extended from 3 km with multimode fibre (direct link of two transducers) up to 8.5 km with multimode fibre. The 820 nm to 1300 nm converter for this application is also necessary if multimode fibre cables are installed.

<sup>1)</sup> **Attention!** In the transmission of other serial protocols like IEC 60870-5-103, IEC61850-5-101, DIGSI, Modbus, DNP3 etc. problems appeared in a few cases. Of the use in such applications we dissuade therefore urgently.



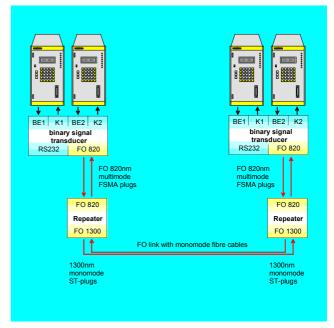
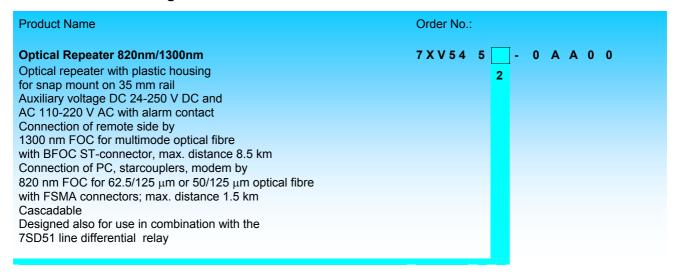


Fig.1: Connection of two line differential relays

Bild 2: Binary signal transducer with multimode fibre connection

## **Selection and Ordering Data**



Responsible for technical content:
Norbert Schuster, Klaus Müller, PTD PA 13, Siemens AG, Internet: www.SIPROTEC.com

Bereich:
Power Transmission and Distribution
Geschäftsgebiet: Power Automation
Postfach 48 06
D-90026 Nürnberg



