Diffuse reflection light scanner with background suppression





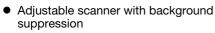
10 - 30 V

DC









• Optimized light spot for reliable detection of objects with colored structure

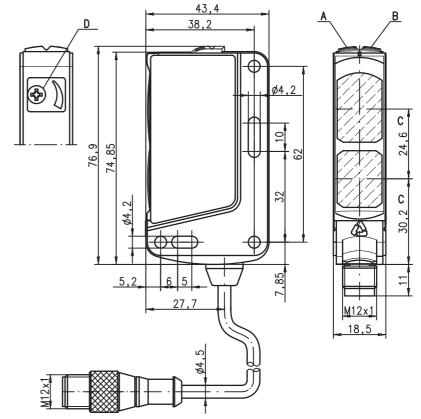
10 ... 700mm

black-white error < 10%

500mm with

- Reliable detection of light and dark, as well as inclined or sloped surfaces
- Exact scanning range adjustment through multiturn potentiometer
- Fast alignment through brightVision®
- A²LS Active Ambient Light Suppression
- Complementary switching outputs for optimal adaptation to the application

Dimensioned drawing



- Green indicator diode Α
- В Yellow indicator diode
- С Optical axis
- D Scanning range adjustment

ECOLAB ISO ۷Ľ 9001

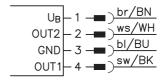
Accessories:

(available separately)

- Mounting systems (BT 46, BT 46.1, BT 46.1.5, BT 46.2)
- M12 connectors (KD ...)
- Ready-made cables (K-D ...)

Electrical connection

Connector, 4-pin



Specifications

Optical data Red light Typ. scanning range limit (white 90%) 1) 10 ... 700mm Scanning range 2 see tables Adjustment range 120 ... 700mm LED (modulated light)

Light source Wavelength Light spot 620nm (visible red light)

5 x 5 mm² (focussed at approx. 200 mm)

Timing

Switching frequency 200 Hz 2.5 ms Response time ≤ 100 ms Delay before start-up

Electrical data

Operating voltage U_B ³⁾ 10 ... 30VDC (incl. residual ripple) \leq 15 % of $U_B \leq$ 20mA

Residual ripple Open-circuit current

Switching output .../66. ...

 \leq 20mA 2 push-pull switching outputs $^{4)}$ pin 2: PNP dark switching, NPN light switching pin 4: PNP light switching, NPN dark switching $\geq (U_B\text{-}2V)/\leq 2V$ max. 100mA

Signal voltage high/low

Output current

Indicators

Green LED ready Yellow LED Yellow LED, flashing reflection

reflection, no performance reserve

Mechanical data

Housing plastic plastic 50g M12 connector Optics cover Weight

Connection type

Environmental data

Ambient temp. (operation/storage) -40°C ... +60°C/-40°C ... +70°C

Protective circuit

2, 3 II, all-insulated VDE safety class 6)
Protection class IP 67, IP 69K 1 (acc. to EN 60825-1) LED class

Standards applied IEC 60947-5-2

Typ. scan. range limit: max. achievable scanning range for light objects (white 90%)

Scanning range: recommended scanning range for objects with different diffuse reflection

For UL applications: for use in class 2 circuits only

The push-pull switching outputs must not be connected in parallel

2=polarity reversal protection, 3=short-circuit protection for all outputs

Rating voltage 50 V

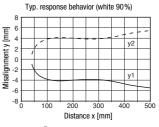
Tables

3 black 6%

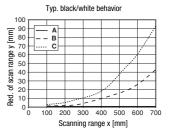
1	10		700	
2	30	650		
3	60	550		
	•			
1	white 90%			
2	arev 18%			

Scanning range [mm]

Diagrams







A white 90%

grey 18%

black 6%



Approved purpose:

This product may only be used by qualified personnel and must only be used for the approved purpose. This sensor is not a safety sensor and is not to be used for the protection of persons.

Remarks

- With the set scanning range, a tolerance of the upper scanning range limit is possible depending on the reflection properties of the material surface.
- A minimal edge error (reliable detection of objects with colored structure) is achieved at an actuation distance in the range of 150 ... 250mm.

HRTR 46B-S... - 06 2010/01

Diffuse reflection light scanner with background suppression

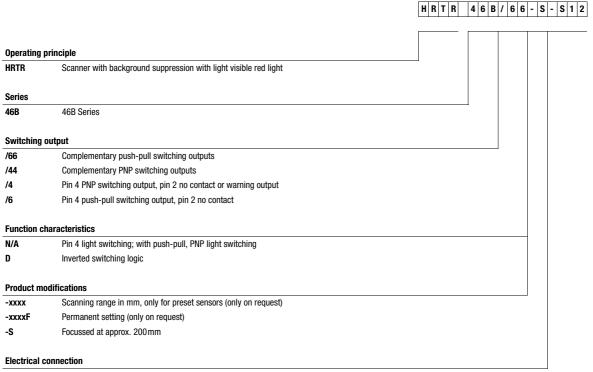
Order guide

The sensors listed here are preferred types; current information at www.leuze.com.

Designation Part No. With M12 connector

Complementary switching output HRTR 46B/66-S-S12 50106559

Type key



N/A Cable, standard length 2000 mm ,200-S12 Cable, length 200 mm with M12 connector

-S12 M12 connector

HRTR 46B-S... - 06 2010/01