# 3SE2, 3SE3, 3SF3 Position Switches

# 3SE2, 3SE3 Position Switches


Metal enclosures compact design with molded cable

# Configuration

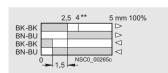
## Contact blocks and operating travel or angle of actuators

#### Nominal travel Contact block Terminal designation Reference line according to Contact closed EN 50 041 according to EN 50013 Contact open Positive opening according to IEC 60947-5-1

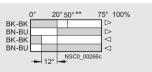
## Snap-action contacts 1 NO + 1 NC



## 3SE3 1.0-1C., -1D.



## 3SE3 1.0-1G



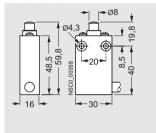
Color codes:

BK = black BN = brown BIJ = blue

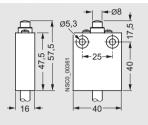
GN/YE = areen/vellow

## Dimensional drawings

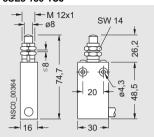
3SE3 180-1C



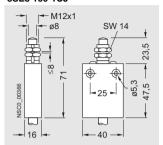
3SE3 160-1C

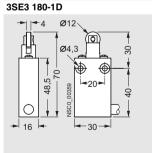


3SE3 180-1CJ

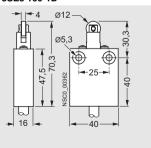


3SE3 160-1CJ

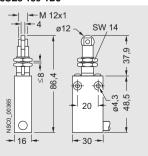




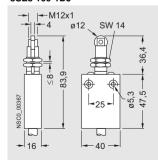
3SE3 160-1D



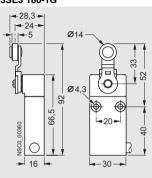
3SE3 180-1DJ



3SE3 160-1DJ



3SE3 180-1G



All switches complete with cable, 2 m long

